

CARBIDE - CBN - DIAMOND

SumiMill GOALMILL



Milling cutter for roughing & finishing of cast iron



SumiMill GOALMILL

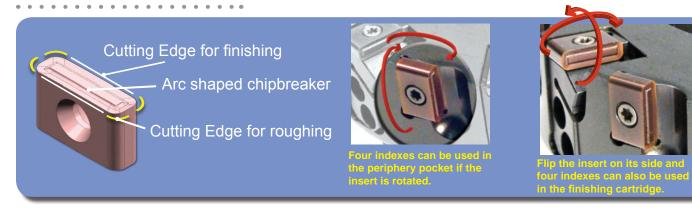
for cast iron roughing & finishing

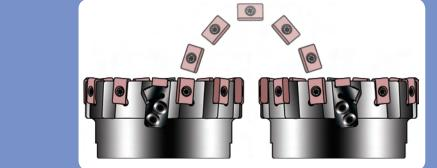


Features & Benefits

- ••••••
 - Excellent surface finish capabilities
 - Consists of fixed pocket inserts on the periphery
 - Cartridges adjust easily and use the same insert as the periphery pockets
 - All LNGX inserts have 8 cutting edges (12 when used with both right and left hand cutters)

Insert Features






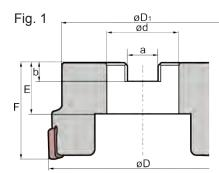
By switching the insert to a left hand cutter, FOUR MORE ROUGHING EDGES can now be used. A total of 12 indexes are possible when using both right and left hand cutters.*

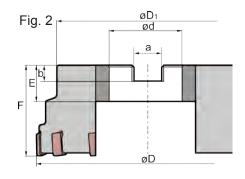
*Left-handed cutters are made to order

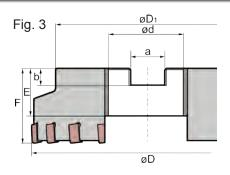


Master Tool can provide custom-made milling cutters to accommodate your specific applications.







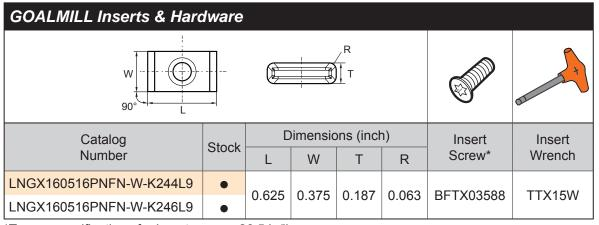


Effective Cutting Dia

GOALMILL Cutter Bodies

Catalog	Stock	Dimensions (inch)						# of Teeth		Fig		
Number	SLOCK	øD	ØD ₁	ød	а	b	E	F	Roughing	Wiper	Fig.	
GFV54000R	•	4.000	3.380	1.500	0.638	0.385	1.060	2.000	10	2	1	3.342
GFV56000R	•	6.000	4.880	2.000	0.761	0.438	1.000	2.500	12	4	2	5.342
GFV58000R	•	8.000	6.040	2.500	1.136	0.560	1.595	2.500	20	4	3	7.342

NOTE: Left-handed cutters are made to order



*Torque specifications for insert screw= 26.5 in/lbs.

Cartridge & Hardware						
F				51		
Wiper Cartridge*	Cartridge Mount Screw	Wrench for Cartridge Mount Screw	Axial Adjustment Screw	Wrench for Adjustment Screw		
GFVK5R	BX0418	LT15	ED090225E	TTX15W		

*Insert not included with cartridge

Recommended Cutting Conditions

		• • • • • • • •				
Gray Cast Iron						
Grade	SFM	D.O.C.	IPT			
K244L9	450~1150	0.004~0.030	0.004-0.015			
K246L9	400~650	0.004~0.030	0.004~0.015			

Micro Adjustment:

- Check each of the fixed pocket milling inserts to find the one at the highest setting.
- Load the wiper cartridges into the face mill body and torque the cartridge mount screw
- Adjust the wiper cartridge using the axial adjustment screw so that it is .0010" ~ .0012" above the highest fixed pocket milling insert



Ductile Cast Iron						
Grade SFM		D.O.C.	IPT			
K244L9	450~800	0.004~0.030	0.004-0.015			
K246L9	400~600	0.004~0.030	0.004~0.015			

*Greater depths of cut (up to 4mm) possible if wiper cartridges are removed.

CARBIDE - CBN - DIAMOND

Sumitomo Electric Carbide, Inc.

Headquarters

1001 Business Center Drive Mount Prospect, IL 60056-2181 P.O. Box 545, Mt. Prospect, IL 60056-0545 Phone: (800) 950-5202 Phone: (847) 635-0044 Fax: (847) 635-7866 http://www.sumicarbide.com

Detroit Branch

14496 Sheldon Road #230 Plymouth, MI 48170 Phone: (800) 239-5177 Phone: (734) 451-0200 Fax: (734) 451-5338

Cincinnati Branch

4450 Carver Woods Drive Cincinnati, OH 45242-5545 Phone: (800) 879-1887 Phone: (513) 891-4000 Fax: (513) 794-2911

Torrance Branch

21221 South Western Avenue Suite 200 Torrance, CA 90501 Phone: (800) 950-5202 Fax: (310) 782-0211

Sumitomo Hardmetal Mexico (SHMM)

Avenida Universidad #1703-A Fracc. Lomas del Campestre Aguascalientes, AGS Mexico Phone: 011-52-449-993-2740 Fax: 011-52-449-993-2753

Huntsville Branch

5650 Sanderson Street NW Suite J Huntsville, AL 35805 Phone: (256) 895-2845 Fax: (256) 895-3150

